UNFCCC: PROGRESS ON ACHIEVING GENDER BALANCE

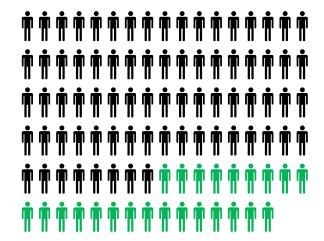
REPORT: Gender Participation at UNFCCC



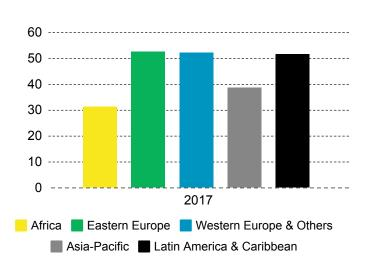
Women made up 42% of UNFCCC national delegations in Bonn May Session.

This shows no increase from the same conference in 2016.

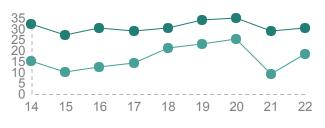
58 delegation heads were women, composing 31% of the 186 delegations.



% Women on National Delegations at Bonn in May 2017 by UN Region

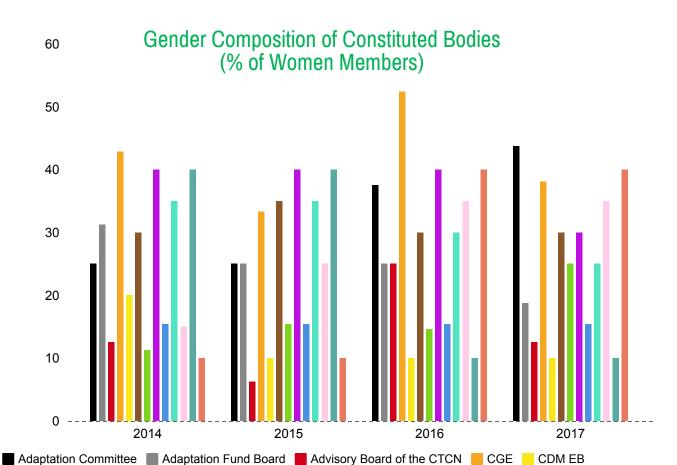


Women Participation at COPs



% Women Delegates % Women Heads of Delegation

COPs have lower levels of women's participation than other UNFCCC conferences. On average, Women only accounted for 16% of Heads of Delegations to the UNFCCC, on average. In comparison, in 2008, women were on average just 15% of Delegation Heads. At this rate of change, gender parity will be achieved by 2040.



CTCN - Climate Technology Centre and Network CDM EB - Executive Board of the clean development mechanism CGE - Consultative Group of Experts on National Communications from Parties not included in Annex I to the Convention Excom of WIM for Loss & Damage - Executive Committee of the Warsaw International Mechanism for Loss and Damage associated with Climate Change Impacts GCF - Green Climate Fund JISC - Joint Implementation Supervisory Committee LEG - Least Developed Countries Expert Group SCF - Standing Committee on Finance TEC - Technology Executive Committee CCFB - Compliance Committee facilitative branch CCEB - Compliance Committee

Excom of WIM for Loss & Damage GCF JISC LEG SCF TEC CCFB CCEB

Gender Balance on Delegations

Most Gender-Balanced Most Gender-Balanced Most Gender-Balanced Delegations in 2016 Delegations in 2015 Delegations in 2014 Saint Vincent and the Costa Rica* Kiribati* Belarus* Grenadines* Guatemala* Belize* Peru Haiti* Uruguay* Hungary Iceland* Israel* Lesotho Malta* Romania* Norway* Kiribati Saint Lucia* Spain* Bulgaria Lesotho Slovakia* Italy Ukraine Croatia Syrian Arab Republic* Gambia, The



^{*}Exactly at 50, others are decimal points away from full gender balance.